# Claypit Hill Student Survey 2014

Tuesday, October 21, 2014

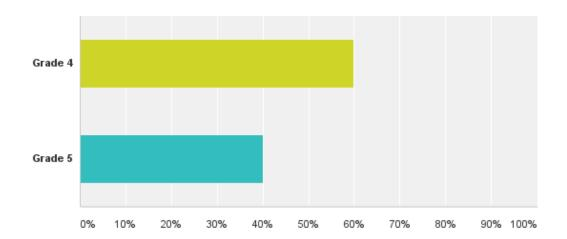
### 105

#### **Total Responses**

Date Created: Tuesday, April 08, 2014

Complete Responses: 103

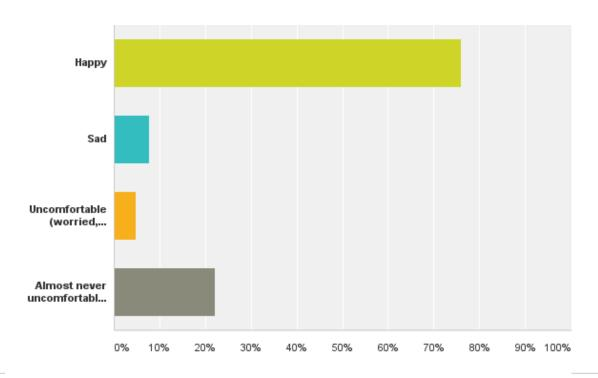
### Q1: Please check your grade.



### Q1: Please check your grade.

Answer Choices	Responses
Grade 4	60.00%
Grade 5	<b>40.00</b> % 42
Total	109

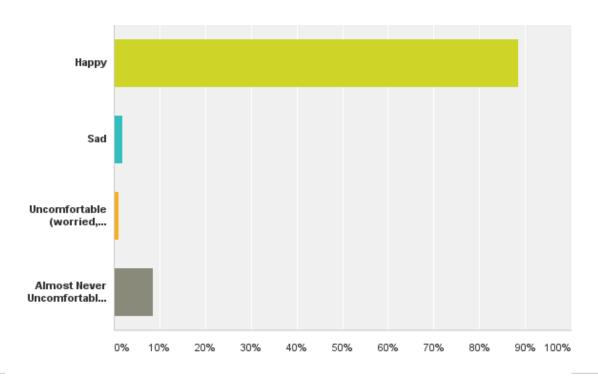
# Q2: How would you describe yourself most of the time at school (please check one)



# Q2: How would you describe yourself most of the time at school (please check one)

Answer Choices	Responses	
Нарру	75.96%	79
Sad	7.69%	8
Uncomfortable (worried, nervous) at school	4.81%	5
Almost never uncomfortable (worried, nervous) at school	22.12%	23
Total Respondents: 104		

# Q3: How would you describe yourself most of the time at home? (Please check one)

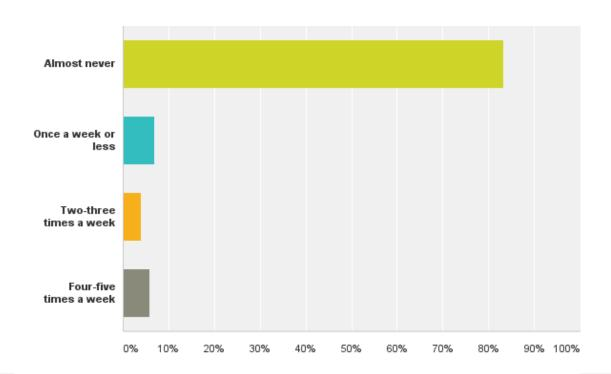


# Q3: How would you describe yourself most of the time at home? (Please check one)

Answer Choices	Responses	
Нарру	88.57%	93
Sad	1.90%	2
Uncomfortable (worried, nervous) at home	0.95%	1
Almost Never Uncomfortable (worried, nervous) at home	8.57%	9
Total		105

#### Q4: How often do you get sad at school?

Answered: 102 Skipped: 3

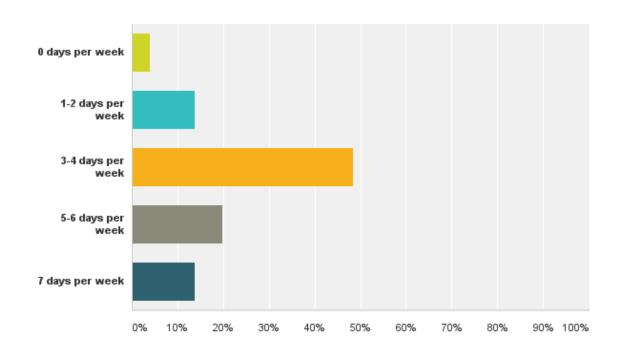


Powered by SurveyMonkey

### Q4: How often do you get sad at school?

Answer Choices	Responses	
Almost never	83.33%	85
Once a week or less	6.86%	7
Two-three times a week	3.92%	4
Four-five times a week	5.88%	6
Total		102

### Q6: How often do you have an activity outside of school (sports, music, lessons, religious classes, dance, art, tutoring, etc.)

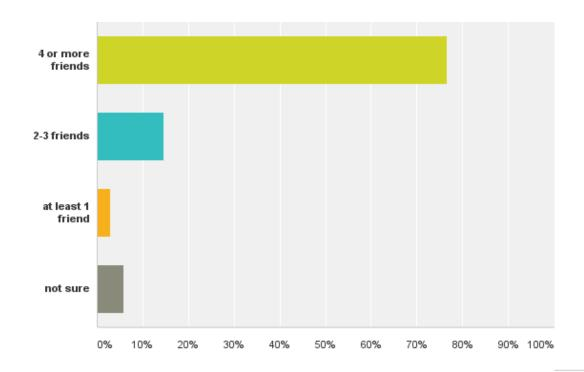


### Q6: How often do you have an activity outside of school (sports, music, lessons, religious classes, dance, art, tutoring, etc.)

Answer Choices	Responses	
0 days per week	3.96%	4
1-2 days per week	13.86%	14
3-4 days per week	48.51%	49
5-6 days per week	19.80%	20
7 days per week	13.86%	14
Total		101

#### Q7: I have friends to be with at recess.

Answered: 103 Skipped: 2



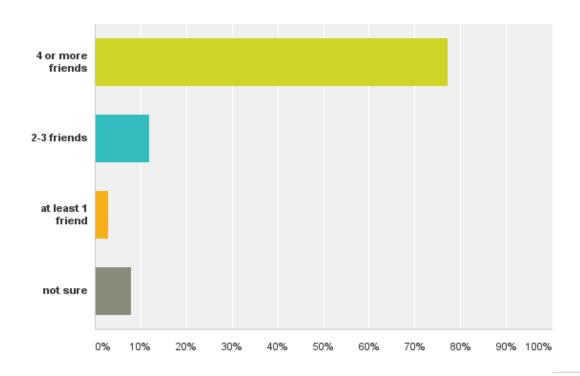
Powered by SurveyMonkey

#### Q7: I have friends to be with at recess.

Answer Choices	Responses	
4 or more friends	76.70%	79
2-3 friends	14.56%	15
at least 1 friend	2.91%	3
not sure	5.83%	6
Total		103

#### Q8: I have friends to sit next to at lunch

Answered: 101 Skipped: 4

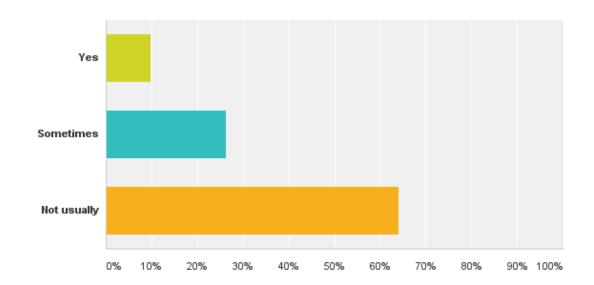


Powered by SurveyMonkey

#### Q8: I have friends to sit next to at lunch

Answer Choices	Responses	
4 or more friends	77.23%	78
2-3 friends	11.88%	12
at least 1 friend	2.97%	3
not sure	7.92%	8
Total		101

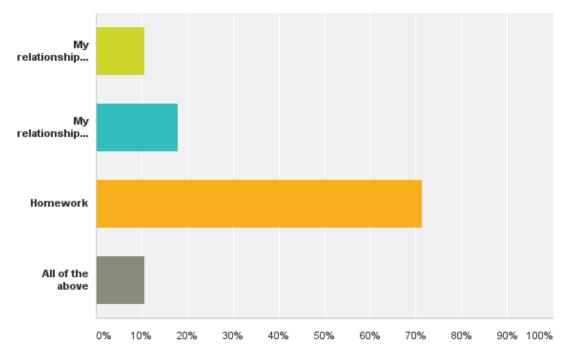
#### Q9: I feel stressed when I am at school.



#### Q9: I feel stressed when I am at school.

Answer Choices	Responses	
Yes	9.71%	10
Sometimes	26.21%	27
Not usually	64.08%	66
Total		103

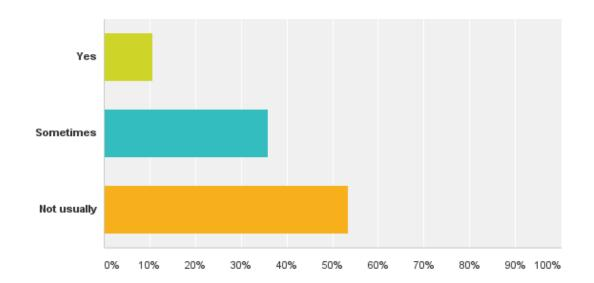
# Q10: (If you answered Yes or Sometimes to the last question, please answer this question. If you answered Not usually, please go to question #11)I think I am stressed at school because of (you many check more than one answer)



# Q10: (If you answered Yes or Sometimes to the last question, please answer this question. If you answered Not usually, please go to question #11)I think I am stressed at school because of (you many check more than one answer)

Answer Choices	Responses	
My relationships with my classmates	10.71%	3
My relationships with my teachers	17.86%	5
Homework	71.43%	20
All of the above	10.71%	3
Total Respondents: 28		

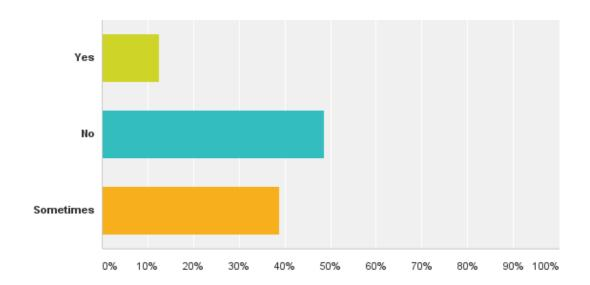
#### Q11: I feel nervous about MCAS



#### Q11: I feel nervous about MCAS

Answer Choices	Responses	
Yes	10.68%	11
Sometimes	35.92%	37
Not usually	53.40%	55
Total		103

#### Q12: Do you have trouble falling asleep?

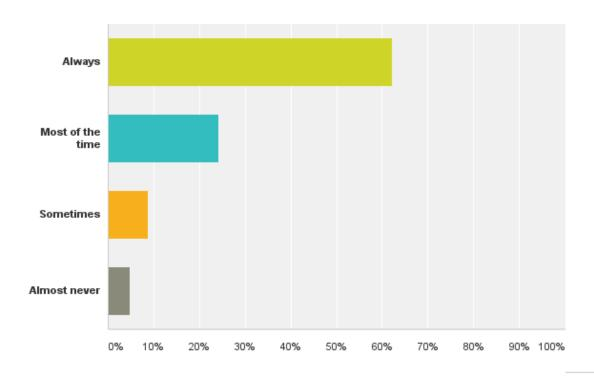


### Q12: Do you have trouble falling asleep?

Answer Choices	Responses	
Yes	12.62%	13
No	48.54%	50
Sometimes	38.83%	40
Total		103

### Q14: I feel safe at Claypit Hill School

Answered: 103 Skipped: 2

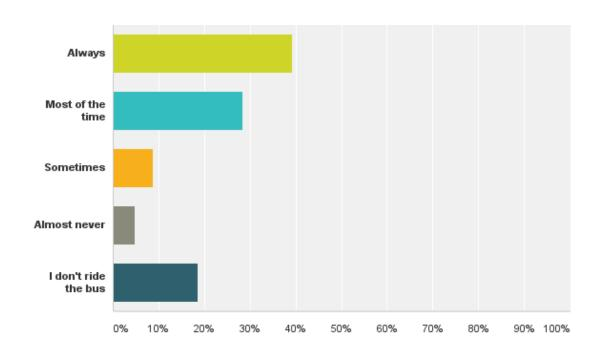


Powered by SurveyMonkey

### Q14: I feel safe at Claypit Hill School

Answer Choices	Responses
Always	<b>62.14</b> % 64
Most of the time	<b>24.27</b> % 25
Sometimes	<b>8.74</b> % 9
Almost never	<b>4.85</b> % 5
Total	103

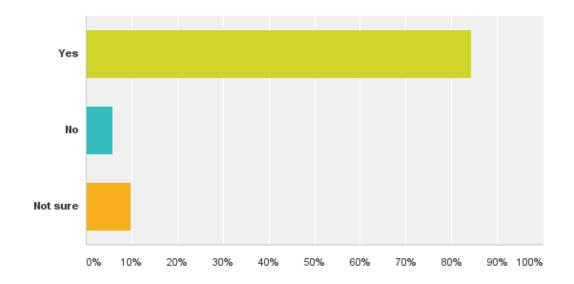
#### Q15: I feel safe when riding the bus to and from school



#### Q15: I feel safe when riding the bus to and from school

Answer Choices	Responses	
Always	39.22%	40
Most of the time	28.43%	29
Sometimes	8.82%	9
Almost never	4.90%	5
I don't ride the bus	18.63%	19
Total		102

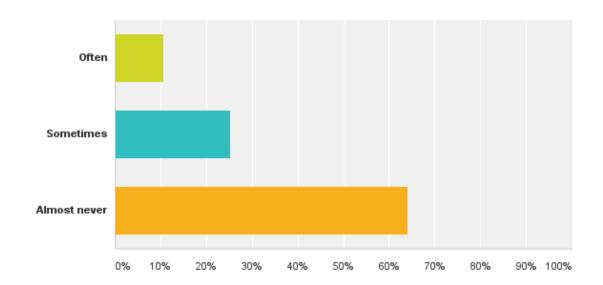
# Q16: I know an adult at Claypit who I can talk to if I have a problem at school, on the bus, or at home.



# Q16: I know an adult at Claypit who I can talk to if I have a problem at school, on the bus, or at home.

Answer Choices	Responses	
Yes	<b>84.31</b> %	36
No	5.88%	6
Not sure	9.80%	10
Total	10	)2

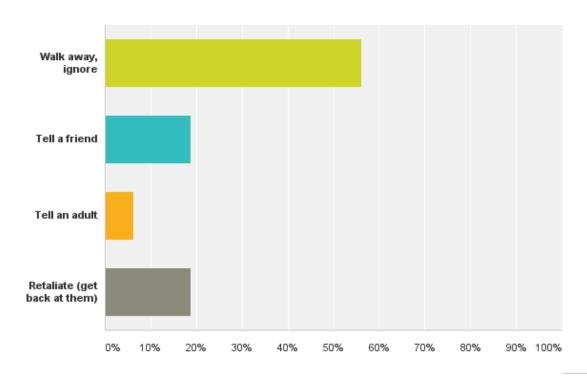
### Q19: Have you ever felt as though you have been bullied or as though kids were teasing you at school?



# Q19: Have you ever felt as though you have been bullied or as though kids were teasing you at school?

Answer Choices	Responses	
Often	10.68%	11
Sometimes	25.24%	26
Almost never	64.08%	66
Total		103

# Q20: If you answered "often" or "sometimes" to question #18, what did you do?

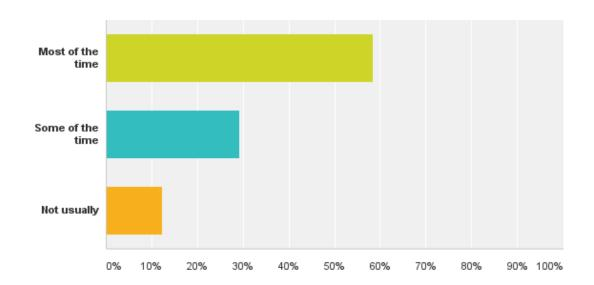


# Q20: If you answered "often" or "sometimes" to question #18, what did you do?

Answer Choices	Responses	
Walk away, ignore	56.25%	18
Tell a friend	18.75%	6
Tell an adult	6.25%	2
Retaliate (get back at them)	18.75%	6
Total		32

### Q21: If you do tell an adult at school about being bullied or teased, do you feel better after you have talked to an adult?

Answered: 89 Skipped: 16

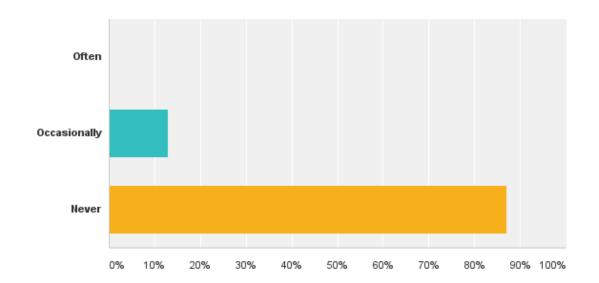


### Q21: If you do tell an adult at school about being bullied or teased, do you feel better after you have talked to an adult?

Answered: 89 Skipped: 16

Answer Choices	Responses	
Most of the time	58.43%	52
Some of the time	29.21%	26
Not usually	12.36%	11
Total		89

### Q22: Have you ever been involved in a mean spirited act at school when you or a group have targeted one student or a group of students?



### Q22: Have you ever been involved in a mean spirited act at school when you or a group have targeted one student or a group of students?

Answer Choices	Responses
Often	0.00%
Occasionally	<b>12.87</b> % 13
Never	<b>87.13</b> % 88
Total	101